Data and Process Modelling

3. Object-Role Modeling - CSDP Step 4

Marco Montali

KRDB Research Centre for Knowledge and Data Faculty of Computer Science Free University of Bozen-Bolzano

A.Y. 2014/2015





Uniqueness Constraints

CSDP Step 4

Add uniqueness constraints and check the arity of fact types.

- 1. Model uniqueness constraints (UCs): each base fact type must be assigned at least one UC.
 - UC: at most one fact of a certain type is allowed.
 (Each Person has at most one Weight).
 - Identify keys for the fact types.
- 2. Use UCs to evaluate the arity of fact types.
 - Uniqueness check to determine if a fact type is elementary or to be split.

Uniqueness Constraints

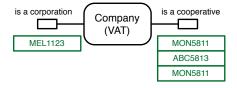
CSDP Step 4

Add uniqueness constraints and check the arity of fact types.

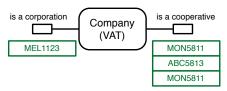
- 1. Model uniqueness constraints (UCs): each base fact type must be assigned at least one UC.
 - UC: at most one fact of a certain type is allowed.
 (Each Person has at most one Weight).
 - Identify keys for the fact types.
- 2. Use UCs to evaluate the arity of fact types.
 - Uniqueness check to determine if a fact type is elementary or to be split.

Remember: fact types like Person has Weight are snapshot fact types: instances belong to a single database state.

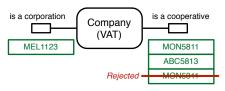
• Historical fact types can be modeled by explicitly referring to time: addition of a temporal role (Person had Weight on Date).



- Remember: the population of an information base is a set of individuals.
- Redundancy is sometimes accepted in the database, but never for elementary facts in the conceptual information base.



- Remember: the population of an information base is a set of individuals.
- Redundancy is sometimes accepted in the database, but never for elementary facts in the conceptual information base.



- No choice for unary fact types: every unary fact type is (implicitly) associated to an UC.
- UC represented as a bar above/below the single role: simple UC.



- 1. Many-to-one (n:1): each A in relation rel with at most one B; each B in relation rel with many (0+) As. (1 simple UC)
- 2. One-to-many (1:n): each A in relation rel with many (0+) Bs; each B in relation rel with at most one A. (1 simple UC)
- 3. One-to-one (1:1): each A in relation rel with at most one B, and vice versa. (2 simple UCs)
- 4. Many-to-many (n:m): each A in relation rel with many (0+) B, and vice versa. (1 composite UC)

- 1. Many-to-one (n:1): each A in relation rel with at most one B; each B in relation rel with many (0+) As. (1 simple UC)
 - ► Each entry in the first role's fact column is unique.
 - Entries in the second role's fact column may be repeated.
 - ▶ rel is a partial function of A.



- 2. One-to-many (1:n): each A in relation rel with many (0+) Bs; each B in relation rel with at most one A. (1 simple UC)
- 3. One-to-one (1:1): each A in relation rel with at most one B, and vice versa. (2 simple UCs)
- 4. Many-to-many (n:m): each A in relation rel with many (0+) B, and vice versa. (1 composite UC)

- 1. Many-to-one (n:1): each A in relation rel with at most one B; each B in relation rel with many (0+) As. (1 simple UC)
- 2. One-to-many (1:n): each A in relation rel with many (0+) Bs; each B in relation rel with at most one A. (1 simple UC)
 - Each entry in the second role's fact column is unique.
 - Entries in the first role's fact column may be repeated.
 - ▶ invrel is a partial function of B.



- 3. One-to-one (1:1): each A in relation rel with at most one B, and vice versa. (2 simple UCs)
- 4. Many-to-many (n:m): each A in relation rel with many (0+) B, and vice versa. (1 composite UC)

How many possibilities?

- 1. Many-to-one (n:1): each A in relation rel with at most one B; each B in relation rel with many (0+) As. (1 simple UC)
- 2. One-to-many (1:n): each A in relation rel with many (0+) Bs; each B in relation rel with at most one A. (1 simple UC)
- 3. One-to-one (1:1): each A in relation rel with at most one B, and vice versa. (2 simple UCs)
 - ▶ invrel is a the inverse function of rel: invrel(rel(A)) = A.
 - ▶ Used for reference types (abbreviated for the preferred reference mode).

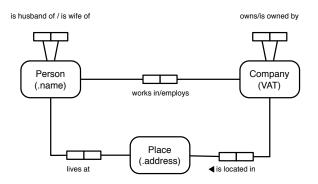


4. Many-to-many (n:m): each A in relation rel with many (0+) B, and vice versa. (1 composite UC)

- 1. Many-to-one (n:1): each A in relation rel with at most one B; each B in relation rel with many (0+) As. (1 simple UC)
- 2. One-to-many (1:n): each A in relation rel with many (0+) Bs; each B in relation rel with at most one A. (1 simple UC)
- 3. One-to-one (1:1): each A in relation rel with at most one B, and vice versa. (2 simple UCs)
- 4. Many-to-many (n:m): each A in relation rel with many (0+) B, and vice versa. (1 composite UC)
 - Spanning uniqueness constraint.
 - Always true (set semantics).
 - ▶ Most general: $(1.) \lor (2.) \lor (3.) \rightarrow (4.)$.
 - lacktriangle Verify with domain experts if bags are supported ightarrow ternary relation
 - ★ Temporization is a common case.



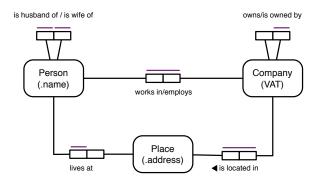
Constraints Elicitation



- Interaction with domain experts.
- Question each constraint in English, eliciting **counter-examples**.
 - ▶ Is it possible for a Person to live in more than one Place? Is it possible for a Company to be owned by more than one Company?
- Remember: a conceptual model is only an approximation of reality!
 - ▶ UCs should be at least as strong as those that apply in the real world.

Marco Montali (unibz) DPM - 3.CDSP-4 A.Y. 2014/2015 5 / 23

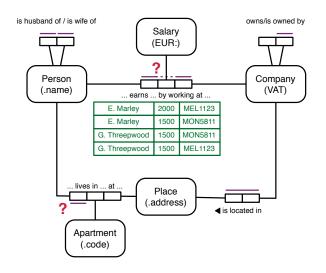
Constraints Elicitation



- Interaction with domain experts.
- Question each constraint in English, eliciting **counter-examples**.
 - ▶ Is it possible for a Person to live in more than one Place? Is it possible for a Company to be owned by more than one Company?
- Remember: a conceptual model is only an approximation of reality!
 - ▶ UCs should be at least as strong as those that apply in the real world.

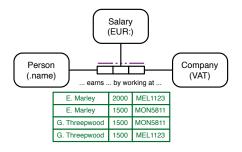
Marco Montali (unibz) DPM - 3.CDSP-4 A.Y. 2014/2015 5 / 23

UC and Ternary Fact Types



UC and Ternary Fact Types

- Deep case analysis using the available data (incomplete knowledge).
- Does a constraint make sense?
 - ▶ Very unlikely that Company+Salary univocally determines a Person.

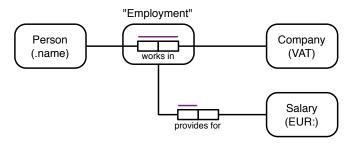


 Usage of divided constraint bar to write UCs over non-contiguous roles.

7 / 23

Ternary vs Objectified Association

Corresponding objectified diagram (equivalent only if provides for is mandatory for Employment).



- Objectified associations must have a spanning UC (objectification introduces a reference to a combination of objects).
- If this is not true, refactor around the entity type(s) subject to the UC.
- Simple constraint on provides for predicate: each Employment (i.e., each pair (Person, Company)) is associated to at most one Salary.

UC and Ternary Fact Types: Possibilities

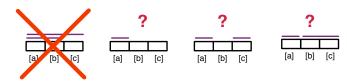
• Single UCs.



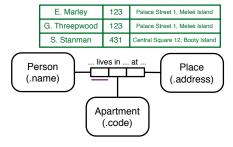
Combined UCs.



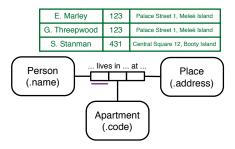
• What about other possibilities?



UCs and Elementary Facts

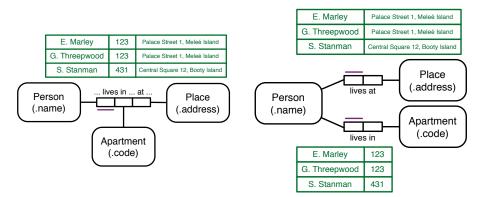


UCs and Elementary Facts



- Person acts as a pivot: determines both Apartment and Place.
- The UC reveals that the predicate is non-elementary.

UCs and Elementary Facts



- Person acts as a pivot: determines both Apartment and Place.
- The UC reveals that the predicate is **non-elementary**.

Marco Montali (unibz)

Handling Non-Elementary Fact Types

Identification of non-elementary fact types in the model ightarrow decomposition.

- Key length check: UCs to identify predicates with too many roles.
 - Sufficient condition for splitting.
- Projection-join check: split and recombine information checking if there is information-loss.
 - ▶ Refine the sufficient condition for key length check.

Key Length Check

- Key: minimal combination of roles spanned by an UC.
 - ▶ Simple key: spans one role only.
- Predicates of wrong arity.
 - ▶ Too long: non-elementary fact type \rightarrow to be split.
 - ★ Person lives in Apartment at Place
 - \rightarrow Person lives in Apartment; Person lives at Place.
 - ► Too short: information-loss → recombination.
 - ★ Lecturer teaches Course; Lecturer teaches at Faculty → Lecturer teaches Course at Faculty.
- Major issue: too long predicates.

Key Length Check

- Key: minimal combination of roles spanned by an UC.
 - ► Simple key: spans one role only.
- Predicates of wrong arity.
 - ▶ Too long: non-elementary fact type \rightarrow to be split.
 - ★ Person lives in Apartment at Place
 - \rightarrow Person lives in Apartment; Person lives at Place.
 - ▶ Too short: information-loss \rightarrow recombination.
 - ★ Lecturer teaches Course; Lecturer teaches at Faculty
 - \rightarrow Lecturer teaches Course at Faculty.
- Major issue: too long predicates.

n-1 rule

Each n-ary fact type has a key length of at least n-1.

- Elementary fact type of arity n:
 - 1. has exactly one key of length n;
 - 2. has one or more keys of length n-1.
- ullet Ternary fact type to be split if it has a simple key o split on the key.

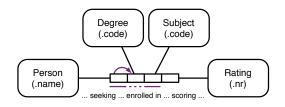
Functional Dependencies

Functional dependencies help in the decision of how to split.

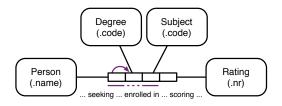
Functional Dependency

Given a combination of columns X and a column Y in a fact table. Yfunctionally depends on X ($X \rightarrow Y$) if for each value of X there is at most one value of Y.

- Correct ORM schema: all FDs captured by UCs.
- $X \to Y$: there is a many-to-one relationship between X and Y.
- Suppose relation of arity n has key of size < n-1.
 - ▶ Then there are at least two columns that functionally depend on key.
 - Split can be done by pairing each FD source with the corresponding target.
- Difficult to be exhaustively spotted: they are many and each one requires verbalization with the domain experts.
 - To be combined with human knowledge about the UoD.

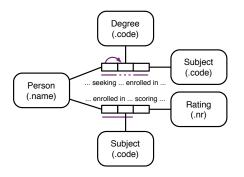


- FDs shown only in a "temporary" model.
- Is the model correct?



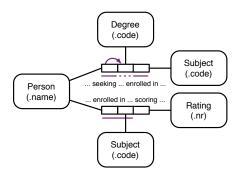
- FDs shown only in a "temporary" model.
- Is the model correct? Violation of the n-1 rule!

Decomposition using the UC as a pivot.



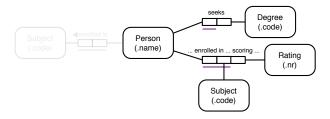
• Is the model correct?

Decomposition using the UC as a pivot.



- Is the model correct? Relation is non-elementary due to the FD.
- The n-1 rule is a *sufficient* condition for splitting, but *not a necessary* one.

Decomposition using the source of FD as a pivot.



ullet Part of the decomposition is redundant o not included.

Conceptual Projection

Extraction of a portion of a fact table, obtained by maintaining only the desired columns.

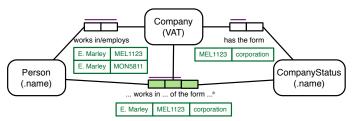
- Set semantics: no repetitions inside the filtered table.
- Notation: $T[role_1, \ldots, role_n]$.
 - ▶ Corresponds to $\pi_{role_1,...,role_n}(T)$ in relational algebra.
- Example:

	T		<i>T[</i> salary,company <i>]</i>	
EMPLOYEE	SALARY	COMPANY	SALARY	COMPANY
E. Marley	2000	MEL1123	2000	MEL1123
E. Marley	1500	MON5811	1500	MON5811
G. Threepwood	1500	MON5811	1500	MEL1123
G. Threepwood	1500	MEL1123		

Conceptual Join

Traversal of the conceptual schema from one fact type to another, passing through an object type.

Intuition for the navigation: when applying the conceptual join to concrete objects, the object of the join type is fixed.



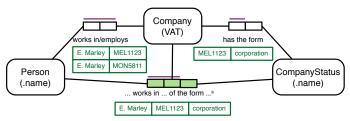
 \ast define Person works in Company of the form CompanyStatus as Person works in Company that has the form CompanyStatus

The conceptual join gives raise to a compound fact type.

• obtained from the combination of different predicates by imposing **equivalence** among objects playing a certain role in them.

Types of Conceptual Join

- Conceptual inner join: join object must be the *same*.
- Left (right, full) outer join: also keep those facts for which the join object only appears in just the left (right, one of) fact table.
 - ? to denote the absence of a value (NULL).
 - ▶ Left outer join in the example: addition of E. Marley MON5811 ?.



 \ast define Person works in Company of the form CompanyStatus as Person works in Company that has the form CompanyStatus

Projection-Join Check

Tests whether a fact type is compound (hence splittable).

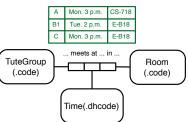
- 1. Provide a significant fact table for the fact type.
 - Must cover all the possible cases!
- 2. Split this table into two or more projections.
- 3. Recombine by conceptual (inner) join.
 - By construction no NULL entry.
- 4. The fact type is splittable in this way **if and only if** the result is the same as the original.

N.B.: usually having a significant fact table already supports the right choice.

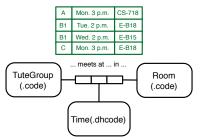
Projection-Join Check

Suppose the fact table covers all possible cases.

• Is this fact type splittable?



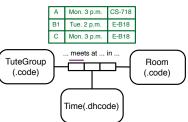
And this version?



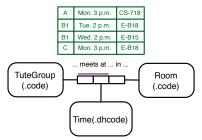
Projection-Join Check

Suppose the fact table covers all possible cases.

• Is this fact type splittable?

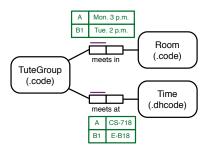


And this version?



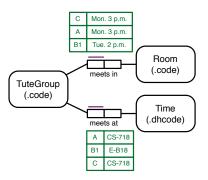
Apply to roles from different predicates.

Apply to roles from different predicates.

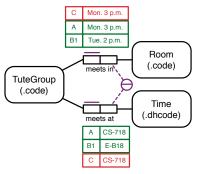


22 / 23

Apply to roles from different predicates.

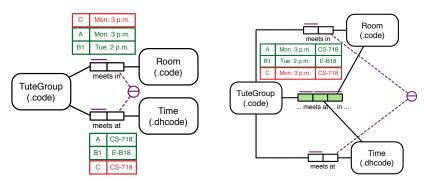


Apply to roles from different predicates.



Each combination of MeetingRoom and MeetingTime is paired with at most one TuteGroup

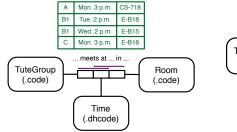
Apply to roles from different predicates.

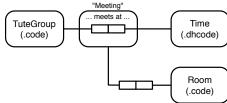


Each combination of MeetingRoom and MeetingTime is paired with at most one TuteGroup

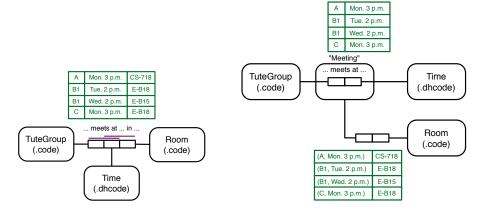
Each population of 'meets at' join 'meets in' has (Room, Time) unique

EUC and Objectification





EUC and Objectification



EUC and Objectification

